Using Zoom in Thompson Room 136K or 401F:

We have set up this room to be a Zoom Room with the Zoom meeting controls being handled by the iPad mounted to the table.

To use Zoom:

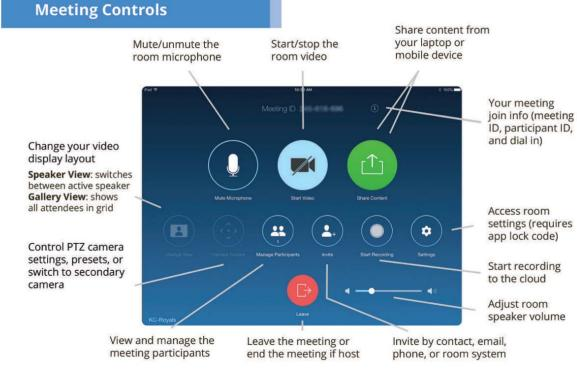
- Turn on the TV 's with the Samsung TV remote.
- If you see the screen saver running, touch anywhere on the iPad.



• Once you see the start screen (shown left) on both tv's you are ready to go.

- The iPad will always be on, and most of the time will be on the "*Meet Now*" page. If you are going to be the host of the meeting, you can simply press the green oval "**Meet Now**" button on the right side of the iPad.
- The camera will activate, the meeting will begin and the main control screen will appear on the iPad.
- Use the controls listed below to adjust audio/video.





If you wish to invite someone before you start the meeting, find their name in the directory and select their name before pressing the green "Meet Now" button. You can see the person/room's status to show if they are available or already in a meeting.



If you are not hosting the meeting, but joining another person's meeting, follow these directions

1 Tap the Join icon on the menu bar.

2 Enter the Meeting ID on the number pad.

3 Tap Join to join the meeting.

To combine a phone call into the Zoom meeting, you will still use the ClearOne Dialer on the table. This unit can still only call out to 1 number. The volume controls now adjust the level of the phone call only (the Zoom audio is controlled on the iPad) within the room and the "mute" button only mutes the mics going to the phone (to mute the Zoom mics, use the iPad).

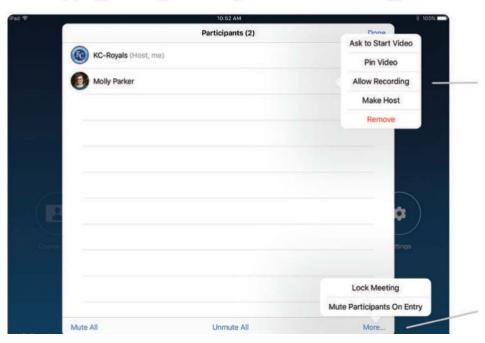


To share data in the meeting you need to bring another device with you with your documents on it (laptop/tablet/phone). Connect to the internet first. From the meeting control screen, press the green "Share Content" button and follow the directions on the screen that pops up. Use Zoom Desktop App Click Share screen Sharing Key IQYQUR Use Browser Go to share.zoom.us Meeting ID 531-738-114 Sample meeting ID You can also join the meeting, NOT connect your audio 19 and video and then select share from the meeting toolbar as

To manage other participants in the meeting follow these directions:

Manage Participants as Host

After tapping Manage Participants in the meeting controls:



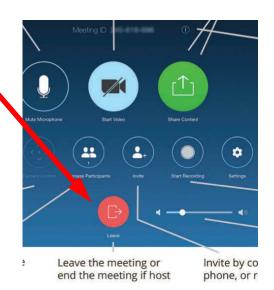
Tap the participant's name to ask them to start their video or stop their video, pin or spotlight their video, allow them to record, make them the host, or remove them from the meeting

Mute All participants, Unmute All participants, or tap More to Lock the Meeting, or choose to Mute Participants On Entry When you are finished the meeting, press the red "LEAVE" button from the main control screen: Another pop up window will appear and you should select the red "END" button to end the meeting. If you have joined a meeting, "LEAVE" may be the only option as you are not the host & cannot end someone else's meeting.

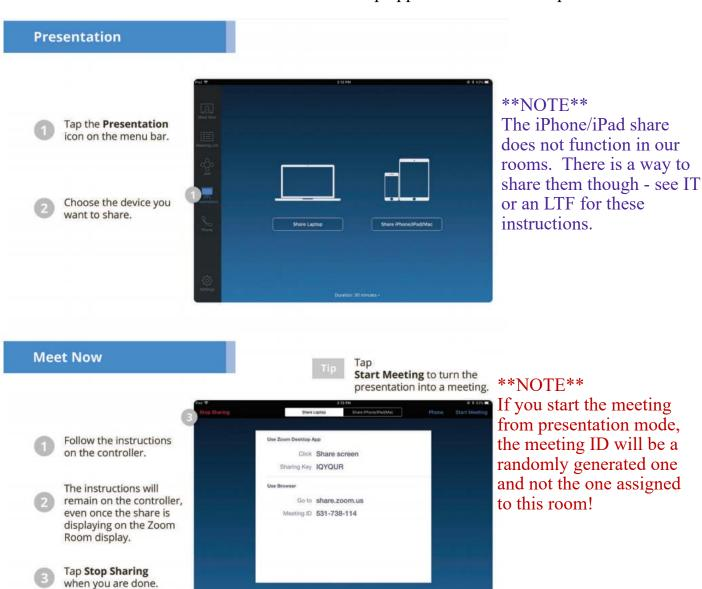
The iPad will return to the "Meet Now" screen and the startup screens will show up on the projector and tv again.

Turn off the projector by pressing the power button twice with the white Epson projector remote.

Turn off the TV with the black Samsung remote.



You can also use the system to present within the room and not be in a Zoom meeting. Turn on the projector & TV monitor and enter the sharing key shown on the top of the projector screen into the "Share Screen" function of the Zoom desktop app or follow these steps:



Other Settings:

By selecting the "Settings" page, you can test your microphone and your speakers.

You may be able to see other options but you cannot change them without the access code.

We currently do not have an audio plan within Zoom, so this dial pad will not make any calls. As mentioned previously, you still need to use the ClearOne dialer to bring a phone call into the Zoom meeting.







If there is a technical problem within the room, an error message will appear on the control panel, projector screen or TV monitor with the contact info for the IT Department. Chances are they will already be aware as the system sends alerts if any issues arise.